June 2022

North Fork Market Insights

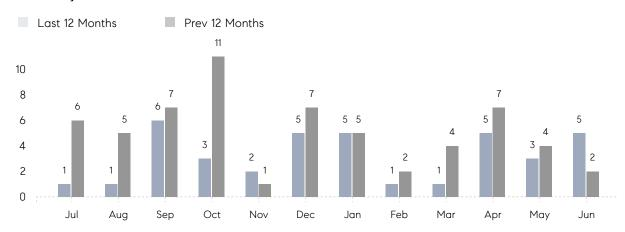
Aquebogue

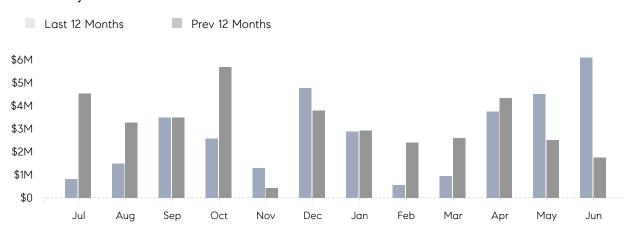
NORTH FORK, JUNE 2022

Property Statistics

		Jun 2022	Jun 2021	% Change	
Single-Family	# OF SALES	5	2	150.0%	
	SALES VOLUME	\$6,105,500	\$1,757,000	247.5%	
	AVERAGE PRICE	\$1,221,100	\$878,500	39.0%	
	AVERAGE DOM	75	58	29.3%	

Monthly Sales





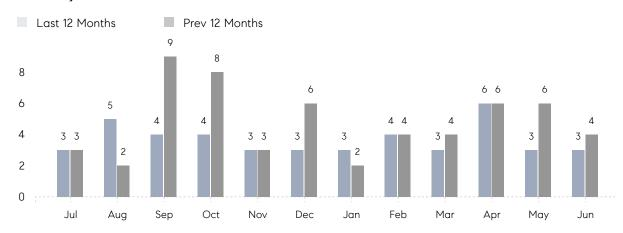
Baiting Hollow

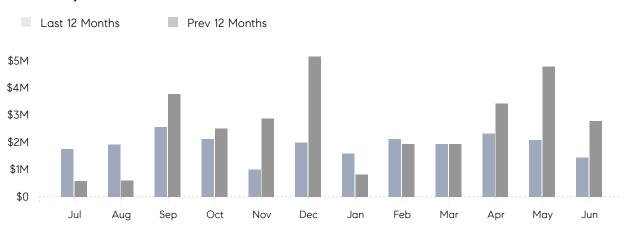
NORTH FORK, JUNE 2022

Property Statistics

		Jun 2022	Jun 2021	% Change	
Single-Family	# OF SALES	3	4	-25.0%	_
	SALES VOLUME	\$1,441,500	\$2,785,000	-48.2%	
	AVERAGE PRICE	\$480,500	\$696,250	-31.0%	
	AVERAGE DOM	20	93	-78.5%	

Monthly Sales





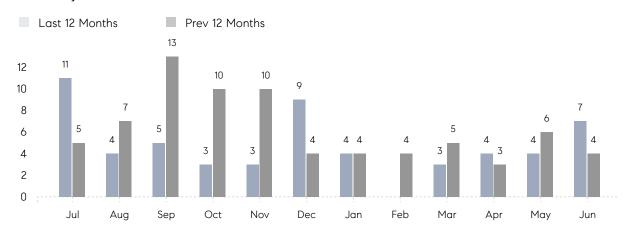
Cutchogue

NORTH FORK, JUNE 2022

Property Statistics

		Jun 2022	Jun 2021	% Change	
Single-Family	# OF SALES	7	4	75.0%	
	SALES VOLUME	\$11,170,000	\$3,757,000	197.3%	
	AVERAGE PRICE	\$1,595,714	\$939,250	69.9%	
	AVERAGE DOM	27	15	80.0%	

Monthly Sales





East Marion

NORTH FORK, JUNE 2022

Property Statistics

		Jun 2022	Jun 2021	% Change	
Single-Family	# OF SALES	1	1	0.0%	
	SALES VOLUME	\$610,000	\$901,000	-32.3%	
	AVERAGE PRICE	\$610,000	\$901,000	-32.3%	
	AVERAGE DOM	8	21	-61.9%	

Monthly Sales



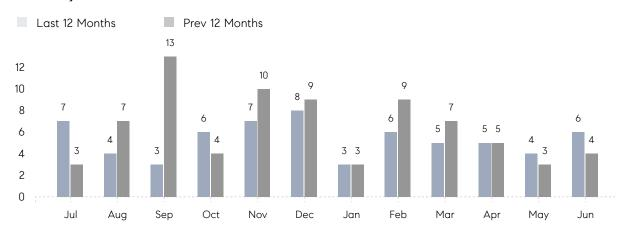


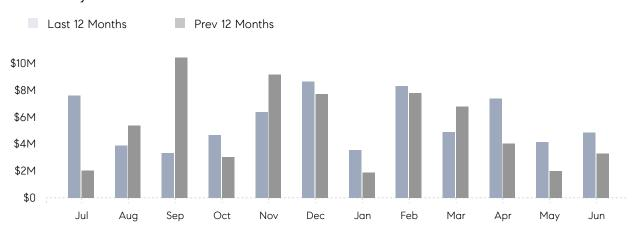
Greenport NORTH FORK, JUNE 2022

Property Statistics

		Jun 2022	Jun 2021	% Change	
Single-Family	# OF SALES	6	4	50.0%	
	SALES VOLUME	\$4,869,000	\$3,275,500	48.6%	
	AVERAGE PRICE	\$811,500	\$818,875	-0.9%	
	AVERAGE DOM	50	92	-45.7%	

Monthly Sales





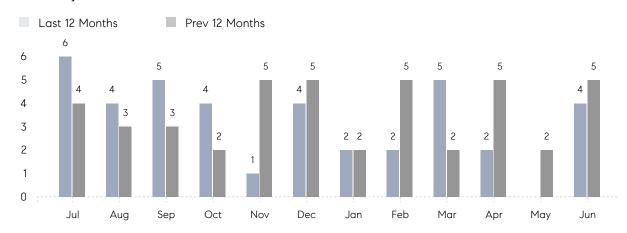
Jamesport

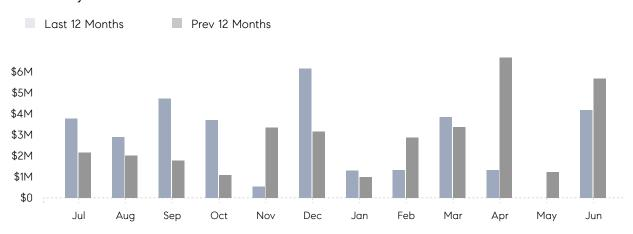
NORTH FORK, JUNE 2022

Property Statistics

		Jun 2022	Jun 2021	% Change	
Single-Family	# OF SALES	4	5	-20.0%	
	SALES VOLUME	\$4,182,000	\$5,680,000	-26.4%	
	AVERAGE PRICE	\$1,045,500	\$1,136,000	-8.0%	
	AVERAGE DOM	61	58	5.2%	

Monthly Sales





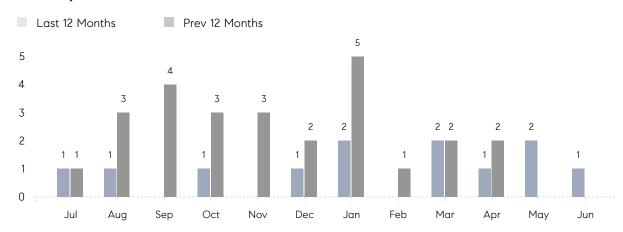
Laurel

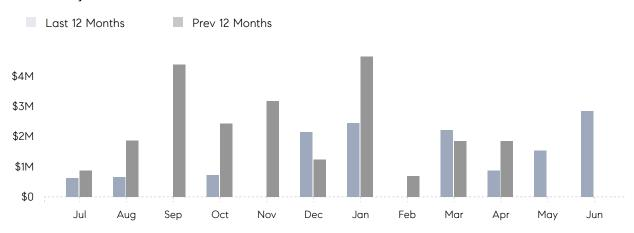
NORTH FORK, JUNE 2022

Property Statistics

		Jun 2022	Jun 2021	% Change	
Single-Family	# OF SALES	1	0	0.0%	
	SALES VOLUME	\$2,850,000	\$0	-	
	AVERAGE PRICE	\$2,850,000	\$0	-	
	AVERAGE DOM	16	0	-	

Monthly Sales





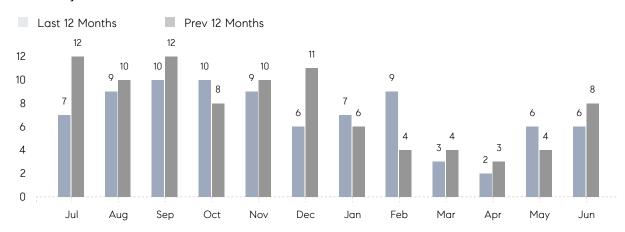
Mattituck

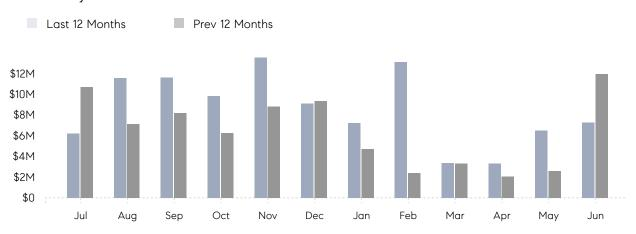
NORTH FORK, JUNE 2022

Property Statistics

		Jun 2022	Jun 2021	% Change	
Single-Family	# OF SALES	6	8	-25.0%	
	SALES VOLUME	\$7,287,700	\$11,976,999	-39.2%	
	AVERAGE PRICE	\$1,214,617	\$1,497,125	-18.9%	
	AVERAGE DOM	48	60	-20.0%	

Monthly Sales





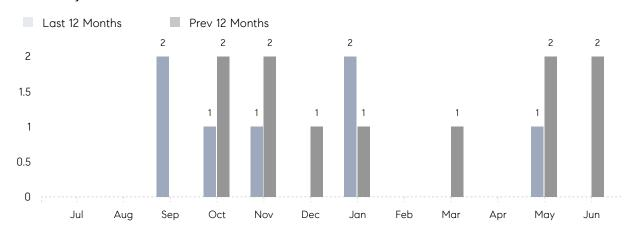
New Suffolk

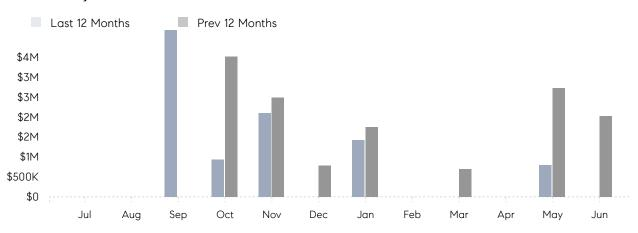
NORTH FORK, JUNE 2022

Property Statistics

		Jun 2022	Jun 2021	% Change	
Single-Family	# OF SALES	0	2	0.0%	
	SALES VOLUME	\$0	\$2,030,000	-	
	AVERAGE PRICE	\$0	\$1,015,000	-	
	AVERAGE DOM	0	29	-	

Monthly Sales





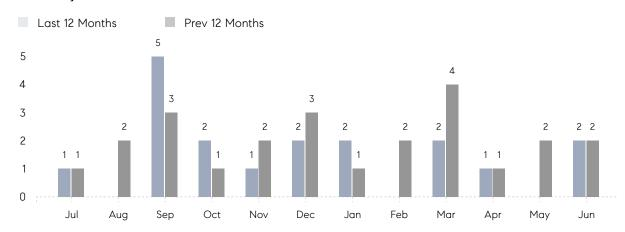
Orient

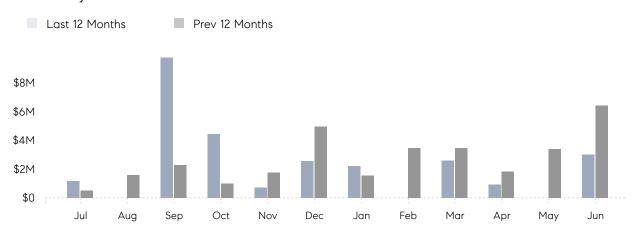
NORTH FORK, JUNE 2022

Property Statistics

		Jun 2022	Jun 2021	% Change	
Single-Family	# OF SALES	2	2	0.0%	
	SALES VOLUME	\$2,999,000	\$6,425,000	-53.3%	
	AVERAGE PRICE	\$1,499,500	\$3,212,500	-53.3%	
	AVERAGE DOM	23	156	-85.3%	

Monthly Sales





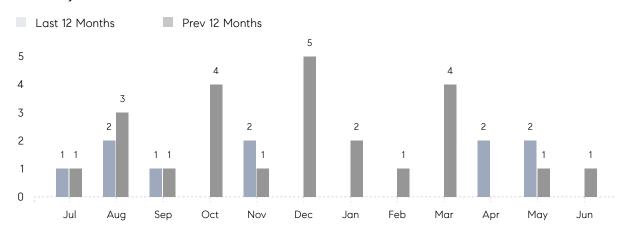
Peconic

NORTH FORK, JUNE 2022

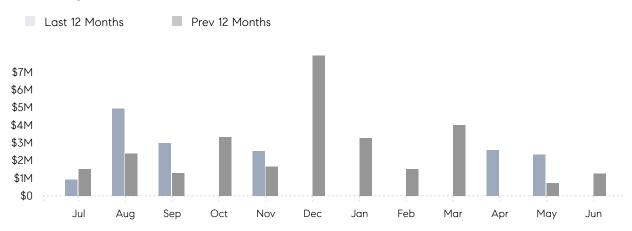
Property Statistics

		Jun 2022	Jun 2021	% Change
Single-Family	# OF SALES	0	1	0.0%
	SALES VOLUME	\$0	\$1,265,000	-
	AVERAGE PRICE	\$0	\$1,265,000	-
	AVERAGE DOM	0	13	-

Monthly Sales



Monthly Total Sales Volume



Compass Long Island Monthly Market Insights

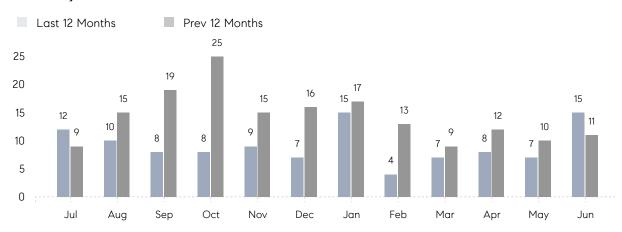
Southold

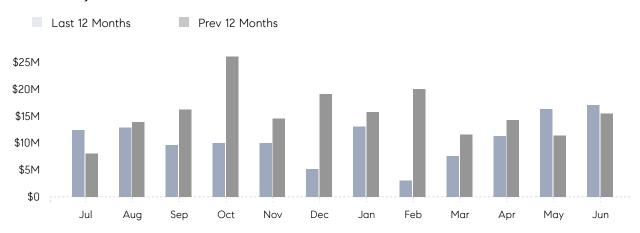
NORTH FORK, JUNE 2022

Property Statistics

		Jun 2022	Jun 2021	% Change	
Single-Family	# OF SALES	15	11	36.4%	_
	SALES VOLUME	\$17,056,500	\$15,482,000	10.2%	
	AVERAGE PRICE	\$1,137,100	\$1,407,455	-19.2%	
	AVERAGE DOM	46	63	-27.0%	

Monthly Sales





COMPASS



Compass makes no representations or warranties, express or implied, with respect to future market conditions or prices of residential product at the time the subject property or any competitive property is complete and ready for occupancy or with respect to any report, study, finding, recommendation or other information provided by Compass herein. Moreover, no warranty, express or implied, is made or should be assumed regarding the accuracy, adequacy, completeness, legality, reliability, merchantability or fitness for a particular purpose of any information, in part or whole, contained herein. All material is presented with the understanding that Compass shall not be deemed to provide legal, accounting or other professional services. This is not intended to solicit the purchase or sale of any property. Any and all such warranties are hereby expressly disclaimed. Equal Housing Opportunity.

© Compass. All Rights Reserved. This information may not be copied, used or distributed without Compass' consent.